

Journal of Pharmaceutical Research International

33(47B): 942-949, 2021; Article no.JPRI.74452 ISSN: 2456-9119 (Past name: British Journal of Pharmaceutical Research, Past ISSN: 2231-2919, NLM ID: 101631759)

Comparative Evaluation of Blood Pressure and Heart Rate Variability among Non-vegetarians and Vegetarians

S. Samudhrasri¹, G. Sridevi^{2*} and S. Preetha²

¹Saveetha Dental College and Hospitals, Saveetha Institute of Medical and Technical Sciences, Saveetha University, Chennai-77, Tamil Nadu, India. ²Department of Physiology, Saveetha Dental College and Hospital, Saveetha Institute of Medical and Technical Sciences, Chennai-77, Tamil Nadu, India.

Authors' contributions

This work was carried out in collaboration among all authors. Author SS did the literature search, survey, experimental data collection, analysis, manuscript writing. Author GS did the study design, data verification, manuscript drafting. All authors read and approved the final manuscript.

Article Information

DOI: 10.9734/JPRI/2021/v33i47B33216 <u>Editor(s)</u>: (1) Dr. Takashi Ikeno, National Institute of Mental Health, National Center of Neurology and Psychiatry, Japan. <u>Reviewers</u>: (1) Jia-Ping Wu, National Taipei University of Nursing and Health Sciences, Taiwan. (2) Sagar Mali, SDM Narayana Heart Centre, India. (3) Hasta Handayani Idrus, Universitas Muslim Indonesia, Indonesia. Complete Peer review History: <u>https://www.sdiarticle4.com/review-history/74452</u>

Original Research Article

Received 03 August 2021 Accepted 09 October 2021 Published 05 November 2021

ABSTRACT

Background: Dietary approaches to regulate blood pressure should be an important strategy of cardiovascular health. There is extensive study demonstrating multiple individual dietary components and several dietary patterns that affect blood pressure.

Aim: The present study planned to investigate the influence of dietary patterns on cardiac functions.

Materials and Methods: 20 healthy subjects belonging to regular consumption of vegetarian and heavy non vegetarian diet among the student population were analysed for changes in blood pressure (SBP, DBP, PP, MAP), Pulse rate and heart rate variability (HRV).

Results: The results of the study revealed that non vegetarians showed a significant increase in systolic blood pressure (p=0.030) (p>0.05) and diastolic blood pressure (p=0.033) (p>0.05) and insignificant decrease in heart rate variability in comparison with the vegetarians.

^{*}Corresponding author: E-mail: sridevig.sdc@saveetha.com

Conclusion: Thus the study concluded that there is a positive interaction of diet preference and changes in blood pressure among vegetarians and non vegetarians.

Keywords: Diet; blood pressure; heart rate; HRV.

1. INTRODUCTION

Dietary habits make a big difference in both physical and mental aspects of the body. Non vegetarian diet is rich in proteins and fats but that does not make up for all the nutrients required by the body [1]. Consumption of saturated fats increases the risk of hypertension and heart attacks while a vegetarian diet being low in saturated fats keeps blood pressure and cholesterol in control [2]. The hypothesis of the research study is that vegetarians will have a lower blood pressure, leaner bodies and lower resting heart rate compared to nonvegetarians [3]. Heart rate variability is a non-invasive method to assess cardiac autonomic control systems [4,5].

It finds out the relative influence between sympathetic and parasympathetic nerves of the autonomic nervous system [6]. HRV has been considered as a product of emotional response For stress but is becoming apparent that the interval between Which is the marker of the capacity to regulate internal and external demands [7]. Interval are not constant but differ from beat to beat especially higher HRV indicates better gender health. Since the multitude of ways in which the different physiological mechanisms modulate each other in shows that studying or one aspect of the body in isolation limits our understanding[8][9].Heavy non-vegetarians have reduced heart rate variability which leads to coronary artery disease diabetes, obesity and myocardial infarction. HRV response to various aspects of diet[10][11] And helps detect the diet eliciting negative physiological response[12,13].Reduced heart variability sudden cardiac rate causes death[14].Non-vegetarian diet is prone to decrease HRV increase BMI and increases blood pressure[15]. In this view HRV and its association with diet and health are considered. Thus the objective of the study is to evaluate the changes in blood pressure and heart rate variability non-vegetarians among heavy and vegetarians.[16][17] Our team has extensive knowledge and research experience that has translate into high quality publications [18-22][23–27].

2. MATERIALS AND METHODS

20 healthy subjects of age group 17-20 years of both genders belonging to regular consumption of vegetarian and heavy non vegetarian diet among the student population of saveetha dental college were taken. They were categorized into two groups.

Group 1 - Vegetarians Group 2 - Non Vegetarians

After explaining the experimental procedures and making the subjects fully aware of their role in the project, informed consent was obtained from Students with known-cardiovascular them. problems, sleep disorder problems, neurological problems or those who are under medication for some reason or others were excluded from the study. Blood pressure was monitored using a sphygmomanometer and pulse was noted. ECG was taken using electrocardiogram. Heart rate variability was measured in 30:15 ratio by dividing the longest R-R interval near the 30th beat by shortest R-R interval near the 15th beat. The data collected was analysed using paired independent t test using SPSS software version 23.0 with p value less than 0.05.

3. RESULTS

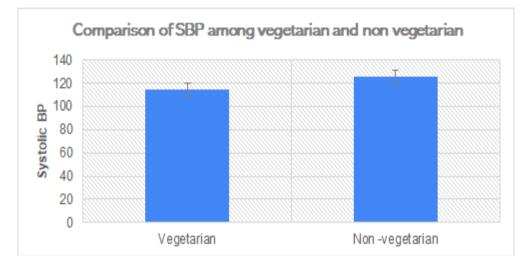
The comparison of cardiovascular changes in blood pressure and heart rate variability are as follows: There is a significant increase in the systolic blood pressure (p= 0.030) among heavy non-vegetarians compared with vegetarians (p 1). There is a significant < 0.05) (Fig. increase in the diastolic blood pressure (p= 0.033), pulse pressure (p=0.039) among heavy non-vegetarians (p<0.05) (Fig. 2, 3). There is no change in the mean arterial pressure (p=0.497) (p<0.05) (Fig. 4) and a mild increase (insignificant) in the heart rate (p=0.602), heart rate variability (p= 0.223) in heavy nonvegetarians (Fig. 5). There is a significant increase in the body mass index (p=0.036) among heavy non-vegetarians compared with vegetarians (p<0.05) (Fig. 6).

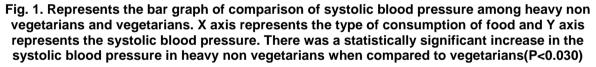
Samudhrasri et al.; JPRI, 33(47B): 942-949, 2021; Article no.JPRI.74452

Parameters	Vegetarians	Non Vegetarians
Systolic Blood pressure	114.80 <u>+</u> 3.676	125.80 <u>+</u> 5.028
Diastolic Blood pressure	79.80 <u>+</u> 4.264	90.60 <u>+</u> 1.350
Pulse rate	86.90 <u>+</u> 6.935	72.00 <u>+</u> 5.963
Pulse pressure	32.00 <u>+</u> 2.981	36.00 <u>+</u> 4.522
Mean arterial pressure	95.62 <u>+</u> 6.790	95.25 <u>+</u> 8.484
Heart rate variability	1.09 <u>+</u> 0.062	1.18 <u>+</u> 0.168
Body mass index	17.75 <u>+</u> 0.962	22.59 <u>+</u> 2.802

Table 1. Parameters of body mass index among heavy non vegetarians and vegetarians

Values are expressed as Mean + stdev





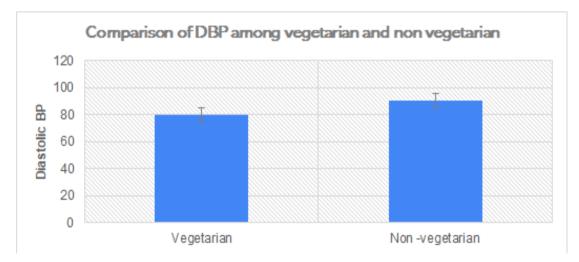
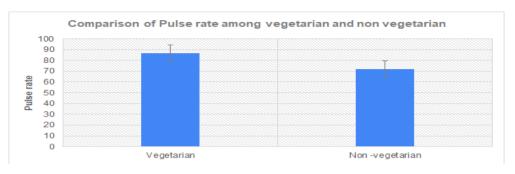
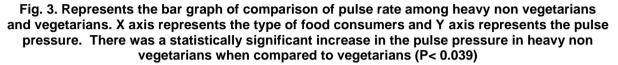


Fig. 2. Represents the bar graph of comparison of diastolic blood pressure among heavy non vegetarians and vegetarians. X axis represents the type of food consumers and Y axis represents the diastolic blood pressure. There was a statistically significant increase in the diastolic blood pressure in heavy non vegetarians when compared to vegetarians (P =0.033)

Samudhrasri et al.; JPRI, 33(47B): 942-949, 2021; Article no.JPRI.74452





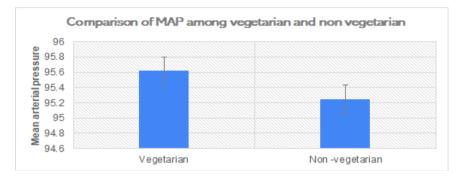


Fig. 4. Represents the bar graph of comparison of mean arterial pressure among heavy non vegetarians and vegetarians. X axis represents the type of food consumers and Y axis represents the mean arterial pressure. There is an increase in the mean arterial pressure among vegetarians when compared with non vegetarians but the value is not statistically significant (P=0.497)

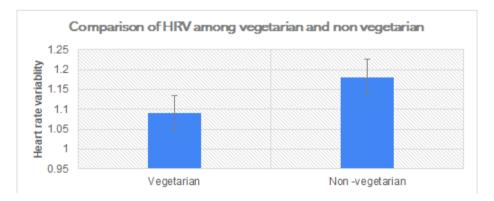


Fig 5. represents the bar graph of comparison of heart rate variability among heavy non vegetarians and vegetarians.X axis represents the type of food consumers and Y axis represents the heart rate variability. There is a mild increase in the heart rate variability among vegetarians when compared to non vegetarians but the value is not significant (P=0.223)

Samudhrasri et al.; JPRI, 33(47B): 942-949, 2021; Article no.JPRI.74452

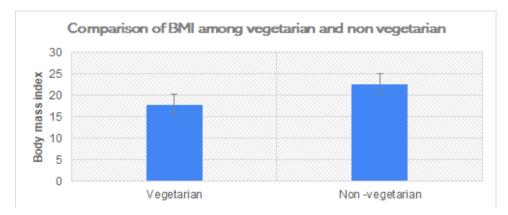


Fig. 6. Represents the bar graph of comparison of body mass index among heavy non vegetarians and vegetarians. X axis represents type of food consumers and Y axis represents the body mass index. There is a statistically significant increase in the body mass index among heavy non vegetarians when compared with vegetarians(P=0.036)

4. DISCUSSION

In the present study it is found that non vegetarians have increased systolic and diastolic blood pressure and decreased heart rate variability when compared with vegetarians which is similar in accordance with a similar study done by Kiran george, et al in a study sample of 90 undergraduates stating non vegetarian diet decreased the heart rate variability [28].

Various aspects of diet are found to be related to HRV[29]. In general, the kinds of diet and particular foods that are found to be related to a healthy life-style are related to higher HRV. For example, a Mediterranean diet, fish consumption multivitamins and losing weight all increased HRV. However, aspects of diet that are commonly viewed as undesirable, for instance a high fat or trans-fat diet causes reduced HRV [30].

Our study reported that consumption of unsaturated fats over a long period causes increased systolic and diastolic blood pressure and decreased heart rate.[31] Consumption of unsaturated fats increases the prevalence of hypertension. Previous reports suggest that plant-based diets associated with are significantly lowering hypertension[32]. A study reported that black non vegetarians have a higher blood pressure attenuated by the use of anti-hypertensive drugs compared to black vegetarians[33]. An early study examined the postprandial changes in HRV following a 500 kcal test meal (turkey sandwich: 32.4% fat, 17.5% protein and 50.1% carbohydrate).[34] Heart rate variability decreased during the first and second 30 min following consumption [35,36]. Although there has been limited systematic study, there's a series of reports that relate various indices of HRV to the intake of a variety of food items. As such, there's a good reason to support the further consideration of HRV as a biomarker with the potential to point to the influence of food on health [37,38,37].

It is found that non-vegetarians have decreased heart rate, increased blood pressure which causes many abnormalities in the body like hypertension. coronarv arterv disease. myocardial infarction et cetera[39]. It is clear that the plant-based diets are associated with significantly lowering the prevalence of hypertension. Thus, this supporting evidence gives positive association between SBP and DBP and diet [40,41]. Thus other factors like dietary composition, resting metabolic rate exercise frequency and thermogenesis may also influence changes in blood pressure.[42] There is no significant change in heart rate variability and this may be attributed to lower sample size. Large prospective longitudinal studies are needed to determine the sensitivity, specificity, and predictive value of HRV [43,44].

5. CONCLUSION

Thus, it can be concluded that there is a positive interaction of diet preference and changes in blood pressure among vegetarians and nonvegetarians. The challenge to create and sustain what's healthy and change what's unhealthy is compelling because improving the nourishment that [12] goes into our bodies can have wideranging benefits in improving the health of societies and environments.

CONSENT AND ETHICAL APPROVAL

As per international standard or university standard guideline participant consent and ethical approval has been collected and preserved by the authors.

COMPETING INTERESTS

Authors have declared that no competing interests exist.

REFERENCES

1. Santhakumar P, Roy A, Mohanraj KG, Jayaraman S, Durairaj R. Ethanolic Extract of Capparis decidua Fruit Ameliorates Methotrexate-Induced Hepatotoxicity by Activating Nrf2/HO-1 and PPARy Mediated Pathwavs. Indian Journal of Pharmaceutical Education and Research 2021;55:s265-74.

https://doi.org/10.5530/ijper.55.1s.59.

2. Saraswathi I, Saikarthik J, Senthil Kumar Srinivasan KM, Ardhanaari K, Μ, Impact of COVID-19 Gunapriya R. outbreak on the mental health status of undergraduate medical students in a COVID-19 treating medical college: a prospective longitudinal study. PeerJ 2020:8:e10164.

https://doi.org/10.7717/peerj.10164.

- Mudigonda SK, Murugan S, Velavan K, 3. Thulasiraman S, Krishna Kumar Raja VB. Non-suturing microvascular anastomosis in maxillofacial reconstruction- a comparative study. Journal of Cranio-Maxillofacial Surgery 2020:48:599-606.
- Choudhary AK, Alam T, Jiwane R, 4. Kishanrao SS. A Comparative Analysis of Habits on Sensory Motor Dietary Association and Heart Rate Variability during Menstrual Cycle. J Clin Diagn Res 2016;10:CC04-8.
- Sridharan G, Ramani P, Patankar S, 5. Vijayaraghavan R. Evaluation of salivary metabolomics in oral leukoplakia and oral squamous cell carcinoma. J Oral Pathol Med 2019;48:299-306.
- D'Ambrogio KJ. Roth GB. Positional 6. Release Therapy: Assessment ጲ Treatment of Musculoskeletal Dysfunction. Mosby Incorporated; 1997. Young HA, Benton D. Heart-rate variability: а

biomarker to study the influence of nutrition on physiological and psychological health? Behavioural Pharmacology 2018;29:140-51.

https://doi.org/10.1097/fbp.0000000000000 383.

- Berkow SE, Barnard ND. Blood pressure 7. regulation and vegetarian diets. Nutr Rev 2005;63:1-8.
- Tahmasebi S, Qasim MT, Krivenkova MV, 8. Zekiy AO, Thangavelu L, Aravindhan S, et al. The effects of oxygen-ozone therapy on regulatory T-cell responses in multiple sclerosis patients. Cell Biol Int 2021;45:1498-509.
- 9. Pinto AM, Sanders TAB, Kendall AC, Nicolaou A, Gray R, Al-Khatib H, et al. A comparison of heart rate variability, n-3 PUFA status and lipid mediator profile in age- and BMI-matched middle-aged vegans and omnivores - CORRIGENDUM. Br J Nutr 2017;118:877.
- Rajakumari R, Volova T, Oluwafemi OS, 10. Rajesh Kumar S, Thomas S, Kalarikkal N. Grape seed extract-soluplus dispersion and its antioxidant activity. Drug Dev Ind Pharm 2020;46:1219-29.
- J PC, Marimuthu T, C K, Devadoss P, 11. Kumar SM. Prevalence and measurement of anterior loop of the mandibular canal using CBCT: A cross sectional study. Clin Implant Dent Relat Res 2018;20: 531-4.
- Kamath SM, Manjunath Kamath S, Jaison 12. D, Rao SK, Sridhar K, Kasthuri N, et al. In vitro augmentation of chondrogenesis by Epigallocatechin gallate in primary Human chondrocytes - Sustained release model for cartilage regeneration. Journal of Drug Deliverv Science and Technology 2020:60:101992.

https://doi.org/10.1016/j.jddst.2020.101992

- 13. Chalmers JA, Quintana DS, -Anne Abbott MJ, Kemp AH. Anxiety Disorders are Associated with Reduced Heart Rate Variability: A Meta-Analysis. Frontiers in Psychiatry 2014;5. Avaialblehttps://doi.org/10.3389/fpsyt.2014 .00080.
- 14. Ciuris C, Lynch HM, Wharton C, Johnston CS. A Comparison of Dietary Protein Digestibility, Based on DIAAS Scoring, in Vegetarian and Non-Vegetarian Athletes. Nutrients 2019;11:3016.

Avaialble:https://doi.org/10.3390/nu111230 16.

- Solai Prakash AK, Devaraj E. Cytotoxic potentials of S. cumini methanolic seed kernel extract in human hepatoma HepG2 cells. Environ Toxicol 2019;34: 1313–9.
- 16. Srivastava SK. Role of Capsaicin in Oxidative Stress and Cancer. Springer Science & Business Media; 2013.
- 17. Sathish T, Karthick S. Wear behaviour analysis on aluminium alloy 7050 with reinforced SiC through taguchi approach. Journal of Materials Research and Technology 2020;9:3481–7.
- Campeau PM, Kasperaviciute D, Lu JT, Burrage LC, Kim C, Hori M, et al. The genetic basis of DOORS syndrome: an exome-sequencing study. Lancet Neurol 2014;13:44–58.
- Dhinesh B, Niruban Bharathi R, Isaac JoshuaRamesh Lalvani J, Parthasarathy M, Annamalai K. An experimental analysis on the influence of fuel borne additives on the single cylinder diesel engine powered by Cymbopogon flexuosus biofuel. J Energy Inst 2017;90:634–45.
- 20. Parthasarathy M, Isaac JoshuaRamesh Lalvani J, Dhinesh B, Annamalai K. Effect of hydrogen on ethanol-biodiesel blend on performance and emission characteristics of a direct injection diesel engine. Ecotoxicol Environ Saf 2016;134:433–9.
- Gopalakannan S, Senthilvelan T, Ranganathan S. Modeling and Optimization of EDM Process Parameters on Machining of Al 7075-B4C MMC Using RSM. Procedia Engineering 2012;38:685– 90.
- 22. Lekha L, Raja KK, Rajagopal G, Easwaramoorthy D. Synthesis, spectroscopic characterization and antibacterial studies of lanthanide(III) Schiff base complexes containing N, O donor atoms. J Mol Struct 2014;1056-1057:307– 13.
- Neelakantan P, Cheng CQ, Mohanraj R, Sriraman P, Subbarao C, Sharma S. Antibiofilm activity of three irrigation protocols activated by ultrasonic, diode laser or Er:YAG laser in vitro. Int Endod J 2015;48:602–10.
- Sahu D, Kannan GM, Vijayaraghavan R. Size-dependent effect of zinc oxide on toxicity and inflammatory potential of human monocytes. J Toxicol Environ Health A 2014;77:177–91.
- 25. Kavitha M, Subramanian R, Narayanan R, Udhayabanu V. Solution combustion

synthesis and characterization of strontium substituted hydroxyapatite nanocrystals. Powder Technol 2014;253:129–37.

- Viiavakumar GNS. Devashankar S. 26. Rathnakumari M. Sureshkumar Ρ. Synthesis electrospun ZnO/CuO of nanocomposite fibers and their dielectric and non-linear optic studies. J Alloys Compd. 2010;507:225-9.
- 27. George K, S IJ, Thomas NS, R B, K B. Gender-Based Vegetarian and Nonvegetarian Dietary Impact on Cardiac Autonomic Function of Heart Rate Variability. J Am Coll Nutr 2020:1–5.
- Bharath B, Perinbam K, Devanesan S, AlSalhi MS, Saravanan M. Evaluation of the anticancer potential of Hexadecanoic acid from brown algae Turbinaria ornata on HT–29 colon cancer cells. J Mol Struct 2021;1235:130229.
- 29. Fatisson J, Oswald V, Lalonde F. Influence Diagram of Physiological and Environmental Factors Affecting Heart Rate Variability: An Extended Literature Overview. Heart International 2016;11:heartint.500023. Avaialble:https://doi.org/10.5301/heartint.5 000232.
- Vivekanandhan K, Shanmugam P, Barabadi H, Arumugam V, Daniel Raj Daniel Paul Raj D, Sivasubramanian M, et al. Emerging Therapeutic Approaches to Combat COVID-19: Present Status and Future Perspectives. Front Mol Biosci 2021;8:604447.
- 31. Wadhwa R, Paudel KR, Chin LH, Hon CM, Madheswaran T, Gupta G, et al. Antiinflammatory and anticancer activities of Naringenin-loaded liquid crystalline nanoparticles in vitro. J Food Biochem. 2021;45:e13572.
- Melby CL, Goldflies DG, Toohey ML. Blood pressure differences in older black and white long-term vegetarians and nonvegetarians. J Am Coll Nutr 1993;12:262–9.
- Wahab PUA, Madhulaxmi M, Senthilnathan P, Muthusekhar MR, Vohra Y, Abhinav RP. Scalpel Versus Diathermy in Wound Healing After Mucosal Incisions: A Split-Mouth Study. J Oral Maxillofac Surg 2018;76:1160–4.
- 34. Clarizia G, Bernardo P. Diverse Applications of Organic-Inorganic Nanocomposites: Emerging Research and Opportunities: Emerging Research and Opportunities. IGI Global; 2019.

- 35. Egbuna C, Mishra AP, Goyal MR. Preparation of Phytopharmaceuticals for the Management of Disorders: The Development of Nutraceuticals and Traditional Medicine. Academic Press; 2020.
- Lu CL, Zou XP, Orr WC, Chen JDZ. Postprandial changes of sympathovagal balance measured by heart rate variability. Gastroenterology 1998;114:A796. Avaialble:https://doi.org/10.1016/s0016-5085(98)83249-6.
- Website n.d. Barabadi H, Mojab F, Vahidi 37. H, Marashi B, Talank N, Hosseini O, et al. synthesis, characterization, Green antibacterial and biofilm inhibitory activity silver nanoparticles compared to of commercial silver nanoparticles [Internet]. 129. Inorganic Chemistry Vol. 2021. Communications. p. 108647. Available:http://dx.doi.org/10.1016/j.inoche. 2021.108647.
- Hu FB. Plant-based foods and prevention of cardiovascular disease: an overview. The American Journal of Clinical Nutrition 2003;78:544S–551S. Avaialble:https://doi.org/10.1093/ajcn/78.3. 544s.
- Bosserhoff AK. Melanoma Development: Molecular Biology, Genetics and Clinical Application. Springer; 2017.

- Nambi G, Kamal W, Es S, Joshi S, Trivedi P. Spinal manipulation plus laser therapy versus laser therapy alone in the treatment of chronic non-specific low back pain: a randomized controlled study. European Journal of Physical and Rehabilitation Medicine. 2019;54. Avaialble:https://doi.org/10.23736/s1973-9087.18.05005-0.
- 41. Adachi T, Sert-Kuniyoshi FH, Calvin AD, Singh P, Romero-Corral A, van der Walt C, et al. Effect of Weight Gain on Cardiac Autonomic Control During Wakefulness and Sleep. Hypertension 2011;57:723–30. Avaialble:https://doi.org/10.1161/hypertens ionaha.110.163147.
- 42. Ezhilarasan D. Critical role of estrogen in the progression of chronic liver diseases. Hepatobiliary Pancreat Dis Int 2020;19:429–34.
- 43. R H, Hannah R, Ramani P, Ramanathan A, Jancy MR, Gheena S, et al. CYP2 C9 polymorphism among patients with oral squamous cell carcinoma and its role in altering the metabolism of benzo[a]pyrene. Oral Surgery, Oral Medicine, Oral Pathology and Oral Radiology. 2020; 130:306–12. Avaialble:https://doi.org/10.1016/j.oooo.20

Avaialble:https://doi.org/10.1016/j.oooo.20 20.06.021.

© 2021 Samudhrasri et al.; This is an Open Access article distributed under the terms of the Creative Commons Attribution License (http://creativecommons.org/licenses/by/4.0), which permits unrestricted use, distribution, and reproduction in any medium, provided the original work is properly cited.

Peer-review history: The peer review history for this paper can be accessed here: https://www.sdiarticle4.com/review-history/74452